

How to setup the router to work as a repeater?

It is suitable for: N600R, A800R, A810R, A3100R, T10, A950RG, A3000RU

Application introduction:

TOTOLINK router provided repeater function, with this function users can expand the wireless coverage and allow more terminals to access Internet.

STEP-1:

Connect your computer to the router by cable or wireless, then login the router by entering http://192.168.0.1 into the address bar of your browser.

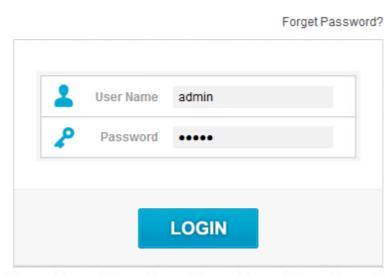


Note: The default access address varies depending on the actual situation. Please find it on the bottom label of the product.

STEP-2:

User Name and Password are required, by default both are admin in lowercase letter. Click LOGIN.

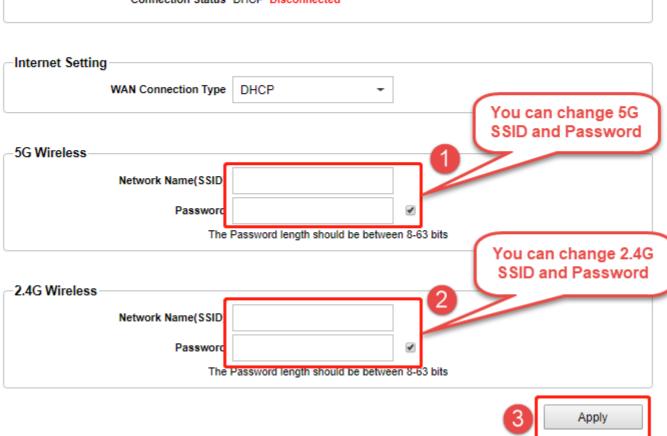
USER LOGIN



STEP-3:

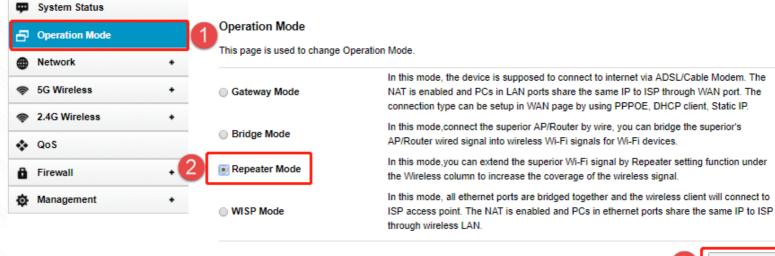
You need to enter the settings page of the router B, then follow the steps illustrated.

1 Set 2.4G network-> 2 Set 5G network -> 3 Click the Apply button. Easy Setup The easy setup will guide you to configure AP for first time. Connection Status Connection Status DHCP Disconnected



STEP-4:

Please go to Operation Mode ->Repteater Mode->Next, then Click Scan 2.4GHz or Scan 5GHz and select host router's SSID.



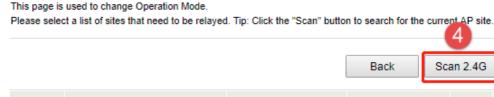
Operation Mode



Scan 5G

Advanced Setup







STEP-5

Select **host router's Password** you want to fill in, then Click connect. System Status



After completing the above operation, please re-connect your SSID after 1 minute or so.if the Internet is available it means that the

settings are successful. Otherwise, please re-set the settings again

Questions and answers

Q1: After the Repeater mode is set successfully, you cannot log in to the management interface. A: Since AP mode disables DHCP by default, the IP address is assigned by the superior router.

Therefore, you need to set the computer or mobile phone to manually set the IP and the network segment of the router to log in to the router settings.

Q2: How do I reset my router to factory settings?

A: When turning on the power, press and hold the reset button (reset hole) for 5~10 seconds. The system indicator will flash quickly and then release. The reset was successful.